



# Integrating migrant children in schools through artistic expression



Module 2: Global Stories
Theme 2B:
Puppetry Tales

Prepared by Bath Spa University

The ArtsTogether project has been funded with support from the European Commission, AMIF (Asylum, Migration and Integration Fund) Union Actions Programme. This publication reflects the views only of the author, and the Commission cannot be held responsible for any use which may be made of the information contained therein

# Theme 2B Focus: Puppetry Tales

### Literacy

- Research global stories including participants' cultural traditions and heritage.
- ▶ Build language understanding, knowledge and skills.

### **Visual Art**

Make puppets and devise performances based on global stories.

### Community

Create events involving friends, families and your community to share stories and performances.

### Global Stories: Puppets

People around the world tell stories about their lives, families and communities, the universe, their cultural traditions and beliefs.



### Puppets tell great Tales:

- Finger puppets
- Rod & Shadow puppets
- Glove puppets
- Body puppets





Indonesian Rod Puppet English Glove Puppets Enrico Baj puppets, Italy Photographs: June Bianchi

# Puppetry Tales



Box Tale Soup: puppets tell real & imagined stories. Gone tells tales of migrant families' hopes & survival. <a href="https://www.boxtalesoup.co.uk/">https://www.boxtalesoup.co.uk/</a>

https://www.boxtalesoup.co.uk/Gone.html



My Future My Choice Talking Heads: children explore historical and cultural stories through puppetry.


http://www.myfuturemychoice.co.uk/ programmes/talking-heads-

## Levels 1 & 2: Global Story - Inuit Sun & Moon Gods

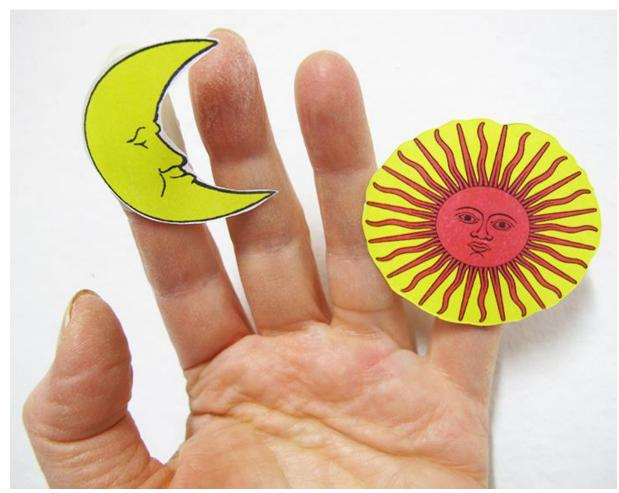
Anningan the Inuit moon god and his sister Malina the sun god had a quarrel. Anningan chased Malina across the sky but could never catch her. Anningan forgot to eat and became thinner and thinner (as the moon waxed and waned). When Anningan became too thin to run, the moon disappeared. Anningan became fatter and stronger When he ate again and continued to chase Malina. When Annigan catches his sister, the Inuits say it causes a solar eclipse.

http://content.time.com/time/specials/packages/article/0, 28804,2046823\_2046865\_2046803,00.html

Moon (CCPD) <a href="http://www.publicdomainfiles.com/show\_file.php?id=13939491019209">http://www.publicdomainfiles.com/show\_file.php?id=13939491019209</a> Sun (CCPD) <a href="http://www.publicdomainfiles.com/show\_file.php?id=13488928811745">http://www.publicdomainfiles.com/show\_file.php?id=13488928811745</a>




### Level 1: Finger Puppet Learning Activities



Moon (CCPD) <a href="http://www.publicdomainfiles.com/show\_file.php?id=13939491019209">http://www.publicdomainfiles.com/show\_file.php?id=13939491019209</a> Sun (CCPD) <a href="http://www.publicdomainfiles.com/show\_file.php?id=13488928811745">http://www.publicdomainfiles.com/show\_file.php?id=13488928811745</a> Puppets & photograph: June Bianchi

- Draw, paint, collage or print sun & moon images on paper or card.
- Glue puppets to cut-off glove fingers or make paper rings.
- Perform the story of the Inuit Sun & Moon Gods.

### Level 1: Finger Puppet Learning Activities





- > Add characters of Star and Rainbow to the story & make puppets.
- > How might Star and Rainbow help or hinder Annigan from catching Malina?
- > Develop the story with more celestial puppet characters e.g. planets.

Rainbow(CCPD) <a href="http://www.publicdomainfiles.com/show\_file.php?id=13488729616975">http://www.publicdomainfiles.com/show\_file.php?id=13488729616975</a>
Star (<a href="mailto:Star-comet-star-fireball-297130/">Star (<a href="mailto:Star-comet-star-fireball-297130/">Star (<a href="mailto:Star-comet-star-fireball-297130/">Star (<a href="mailto:Star-comet-star-fireball-297130/">Star (<a href="mailto:Star-comet-star-fireball-297130/">https://pixabay.com/en/shooting-star-comet-star-fireball-297130/</a>
Puppets & photographs: June Bianchi

## Level 1: Finger Puppet Learning Activities



- Finger puppets made from felt are fun to make and wear.
- > You can sew or glue the felt.
- Make Sun, Moon, Star & Rainbow puppets from felt & scrap material.
- Watch Video: Lithuanian Legend of the Sun & Moon

https://www.youtube.com/watch?v=i
S3jV-uioFo

Finger Puppets (CC BY-SA 3.0)

https://commons.wikimedia.org/wiki/File:Finger\_puppets.jpg


### Telling More Tales of the Sun & Moon


Global tales explore the movement of the Sun & Moon and other celestial bodies:

http://archive.oapd.inaf.it/othersites/stelle/laluna/english/moon2.htm

http://worldstories.org.uk/stories/why-the-sun-and-moon-live-in-the-sky/

https://springwolf.net/2014/06/09/the-legend-of-the-sun-and-the-moon/





# Level 1 & 2: Rod Puppet Learning Activities





- > Draw, paint, or print large Sun, Moon, Star & Rainbow images on card.
- > Cut out images & attach rods to the back to make Rod Puppets.
- > Create and perform a new celestial story using your puppets.

# Level 1& 2: Shadow Puppet Learning Activities



Paint, draw, print images on acetate or card to create Shadow Puppets.

Puppeteers move the Shadow Puppets from behind a screen of white cloth or paper with a light shining from behind.

### **Indonesian Shadow Puppetry**



- Watch Video: Wayang Kulit - Indonesian Shadow Puppets: <a href="https://www.youtube.c">https://www.youtube.c</a> <a href="https://www.youtube.c">om/watch?v=oFOo-nRoGoI</a>
- How are the puppets made and performed?

Photograph: June Blanchi


### Rod & Shadow Puppet Development





Develop your Rod and Shadow Puppets - add three dimensional materials and create moveable joints with butterfly clips.

Photographs: June Bianchi



# Level 2: Global Story - Dragons









#### Image Acknowledgements:

#### Dragon (Pixabay Licence)

https://pixabay.com/en/chinese-new-year-chinese-dragon-2214734/

Contemporary Dragon, Photograph: June Bianchi

# Dragon Shadow Puppet (CC 1.0 Universal Public Domain

https://commons.wikimedia.org/wiki/File: Magical\_animal\_III,\_shadow\_puppet\_from\_S haanxi\_Province,\_19th\_century,\_Lin\_Liu-Hsin\_Museum.JPG

# Chinese New Year Puppet (CC BY 3.0)

https://commons.wikimedia.org/wiki/File:London-chinese-new-year-2011-dragon-puppet.jpg

## Level 2: Global Story - Chinese Dragons

Dragons appear globally in cultural stories - sometimes they are fierce and frightening (St. George and the dragon) - sometimes they are powerful yet helpful. In Asia dragons are regarded as lucky.

### Story of the Dragon's Pearl

https://www.freestoriesforkids.net/the-dragons-pearl/

### Watch a Video of The Dragon's Pearl

https://www.youtube.com/watch?v=\_iaKgbhrCFw

### Watch a Video of The Four Dragons

https://www.youtube.com/watch?v=PgV\_98oD9Rw


### Make a Chinese dragon


https://www.topmarks.co.uk/chinesenewyear/chinesedragon.aspx



# Level 2: Articulated Rod Puppet Learning Activities

- > Design & cut out card dragon with separate limbs
- > Join limbs to dragon's body with butterfly clips to create moveable joints.
- > Attach rods to back of puppet to make dragon move!





## Level 2: 3D Rod Puppet Learning Activities

- Create 3D dragon's head with coloured paper and scraps of fabric.
- ➤ Use recycled cut cardboard rolls to create 3D body.
- ➤ Add tail.
- > String all dragon parts together and add rods.
- ➤ Perform a puppet drama about fierce and friendly dragons.



Puppet: Geraldine Goldstraw






# Level 2: Shadow Puppet Performance: The Dragon's Pearl



Level 3: Watch this video & turn yourself into a living dragon:

Https://m.youtube.com/watch?v=7D\_shlhagBk

# Global Stories: Glove Puppets





Japan



Rajasthan, India



Congo, Africa

### Level 3: Day of the Dead Glove Puppet Learning Activities

UNICEF: <a href="https://www.history.com/topics/halloween/day-of-the-dead">https://www.history.com/topics/halloween/day-of-the-dead</a>

Mexican Sugar-Skull: <a href="https://www.mexicansugarskull.com/history-of-day-of-the-dead/">https://www.mexicansugarskull.com/history-of-day-of-the-dead/</a>









Puppet & Photographs: Geraldine Goldstraw

- > Blow up balloon head & add cardboard tube for neck
- > Glue strips of newspaper to balloon leave to dry puncture balloon.
- > Paint head in Day of the Dead style
- > Make simple fabric body and create a story with your Day of the Dead puppet

### Level 3: Body Puppets & Community Learning Activities





- Use wire, withies (fine cane) & scrap materials to create a body puppet. Puppets are supported on a backpack frame.
- Create puppet shows and performances at all levels and invite families and the community
- Create community Mardi Gras

Watch: Trinidad Carnival - Making Mas

https://www.youtube.com/watch
?v=d5ZqpjsYbfo

Photographs: June Bianchi

# Further Learning Resources

- Community Funded Storytelling practices https://www.communityfunded.com/blog/storytellingpractices-around-world-teach-us
- ► TED How Stories are Told around the World: <a href="https://ideas.ted.com/how-stories-are-told-around-the-world/">https://ideas.ted.com/how-stories-are-told-around-the-world/</a>
- ► International Puppetry Union: <a href="https://www.unima.org/">https://www.unima.org/</a>
- Puppet Place <a href="http://www.puppetplace.org/">http://www.puppetplace.org/</a>
- ► Box Tale Soup <a href="https://www.boxtalesoup.co.uk/">https://www.boxtalesoup.co.uk/</a>